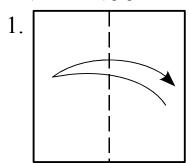
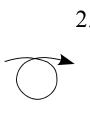
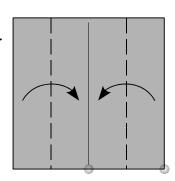
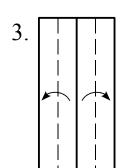


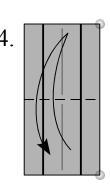
Recommended Paper: thin 3-6" (75-150mm) paper-backed foil.

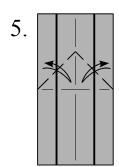


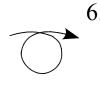


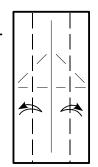


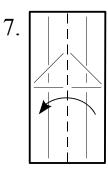


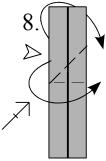


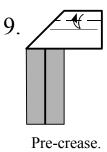




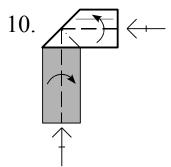




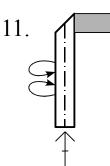




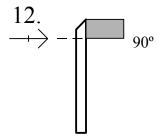
Hood (a.k.a. outside-reverse) fold.



Swivel fold. Repeat behind.



Mountain fold to the inside. Repeat behind.



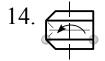
Fold down front and back to 90°, spread-squashing the inner layer. Model becomes 3D.



Dog-ear the inner layers to lock the end together.



New view.



Fold in half.



Mountain folds to shape and lock layers.



Done!