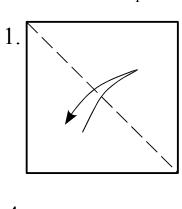
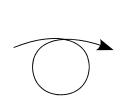
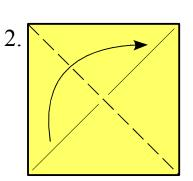
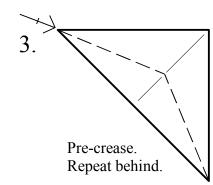


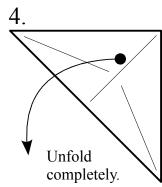
Recommended Paper: thin 6" (15cm) square.

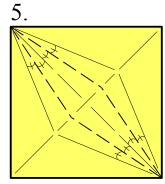


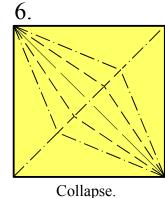


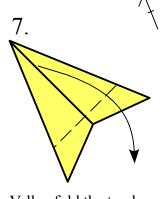






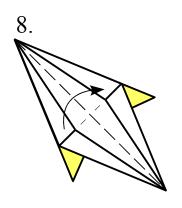


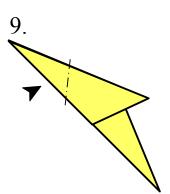


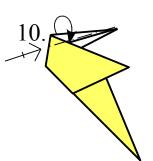


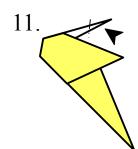
Pre-crease by angling the raw edges over to the far creases.

Valley fold the top layer to unfold the inner long narrow diamond.





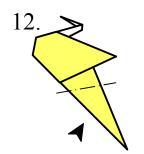


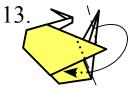


RAT inside-reverse fold.

Simple mountain fold to the inside. Repeat behind.

RAT inside-reverse to form the head.





Hide the tail inside, locking the tail together.

