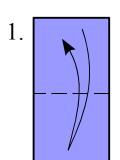
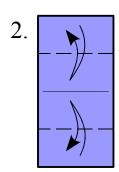


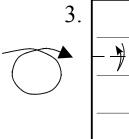
By Wensdy Whitehead

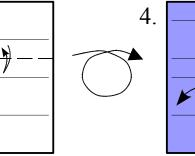
Recommended Paper: thin 1x2" - 3x6" (25x50mm - 75x150mm) paper-backed foil 1:2 rectangle (size F).

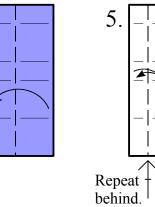




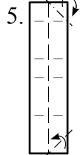




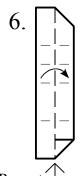




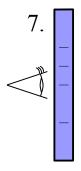
Pre-crease guidelines in steps 1-3. With enough confidence in eyeballing the right distances, you may skip to step 4.



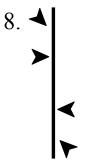




Repeat behind.



New view.



Shape the top of the 'S.'

9.

Done!