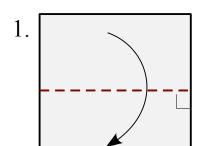


Recommended Paper: kami (thin with contrasting front and back).

By Wensdy Whitehead




Fold in half.

2.




RAT fold at about 45°.


3.

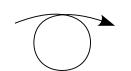


RAT past the diagonal edge.



RAT folds on each end at very slight angles.





6.



Done!